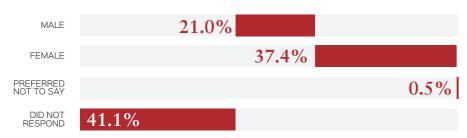
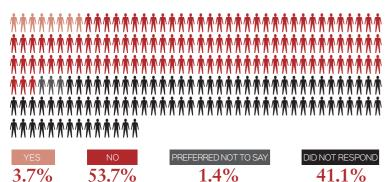


DIVERSITY STATISTICS 2023

GENDER:



PRIMARY CARER FOR A CHILD/ CHILDREN UNDER 18:



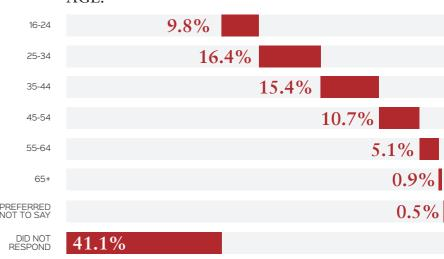
1.9% HAVE A DISABILITY ACCORDING TO THE EQUALITY ACT 1.4% PREFERRED NOT TO SAY



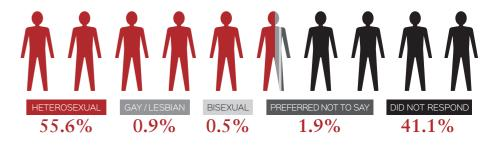
JOB ROLE:

SOLICITOR (PARTNER)	6.5%	* * * * * * * * * * * * * * * * * * *
SOLICITOR (NOT PARTNER)	11.2%	* * * * * * * * * * * * * * * * * * *
OTHER FEE EARNER	11.7%	**************************************
DIRECT SUPPORT FOR FEE EARNER	13.1%	* * * * * * * * * * * * * * * * * * *
MANAGERIAL	4.2%	11.2% PREFERRED NOT TO SAY
IT/HR/OTHER CORPORATE SERVICES	8.9%	****************** ******************
CHARTERED LEGAL EXEC/ CILEX PRACTITIONER	0.5%	№ 0.0% 100.0%
COSTS LAWYER	0.5%	↑ 100.0% 0.0%
PREFERRED NOT TO SAY	2.3%	↑ ↑ ↑ ↑ 60.0% 40.0%
DID NOT RESPOND	41.1%	

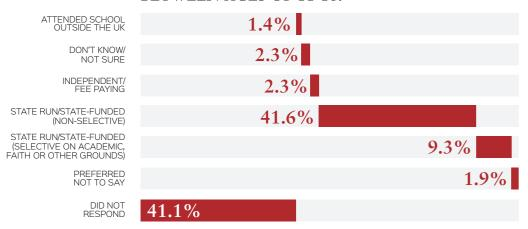
AGE:

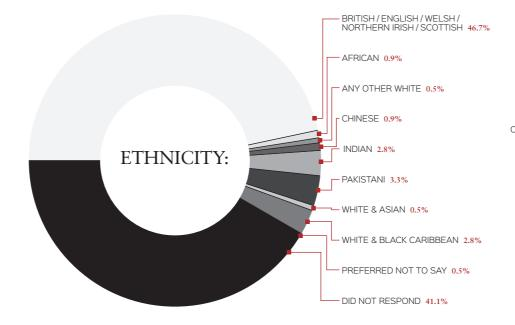


SEXUAL ORIENTATION:



TYPE OF SCHOOL ATTENDED BETWEEN AGES OF 11-16:





RELIGION & BELIEF:

